

# **Huck**<sup>®</sup> FloorTight<sup>®</sup>

Easy to Install
Blind Rivet Designed for
Plywood and Plymetal
Floor Applications

Salar de la constitutada de la c



# The Huck® FloorTight®

Easy to install Blind Rivet Designed for Plywood and Plymetal Floor Applications

# All systems go. A self-countersinking fastener designed especially for vehicle floor installations.



In plywood and plymetal vehicle floor applications, you need a fastener that's strong, vibration-resistant and watertight. Just as importantly, you want a fastening system that's designed to reduce installation costs. *In a big way.* 

Introducing the Huck® FloorTight fastener, from Arconic Fastening Systems and Rings (AFSR), the revolutionary new fastener that performs impressively from the word go.

#### The benefits of a blind fastener are easy to see.

Huck FloorTight fasteners mean one-man, one-sided installation, which cuts your labor costs in half, adding up to huge savings. Not only does the FloorTight fastener go a long way, so does your manufacturing dollar.

### **Self-countersinking feature.**

Here's the great news. The FloorTight fastener eliminates the counterboring process in plywood, and the dimpling process in plymetal. Just drill a straight hole and the FloorTight fastener sinks perfectly. You now have an extremely strong fastener installed with one less step.

# Get a grip on it. Large grip range eliminates the guesswork.

The FloorTight fastening system accommodates material thickness ranging from .750 to 1.625 inches. And what's more, our fasteners offer high clamp, high tensile and high shear strength, which eliminates shifting and buckling of your floor.

### Watertight. Because rust never sleeps.

Unlike ordinary nuts and bolts, the FloorTight fastener is watertight on the blind side, preventing moisture from entering through the body of the installed fastener.

### Superior performance, time after time.

When it comes to holding power, FloorTight never gives up. Its design eliminates overtorque, head poppers and loosening common in conventional floor screws.

#### Easy removal, no damage.

The FloorTight system provides easy fastener removal for quick access under the floor panel. Panels are not damaged upon removal and can easily be refastened.

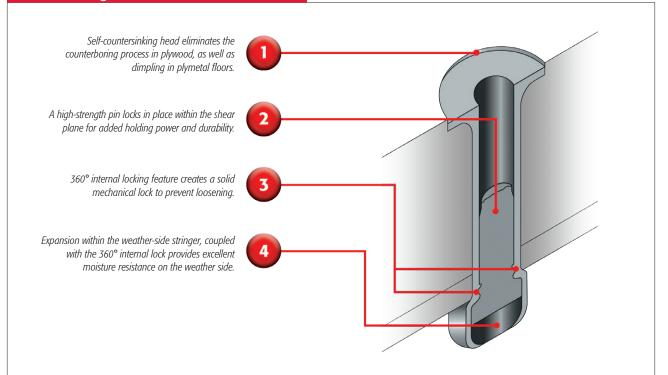
### Easy on the ears...and the environment.

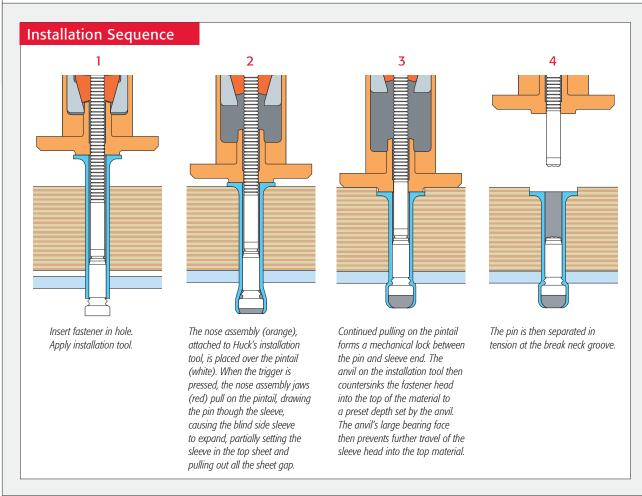
All Huck fasteners use quiet, non-torque tools for lower noise in the plant. And health risks are reduced because operator muscles and joints are not subjected to the constant torque of power tools.

#### Strong support.

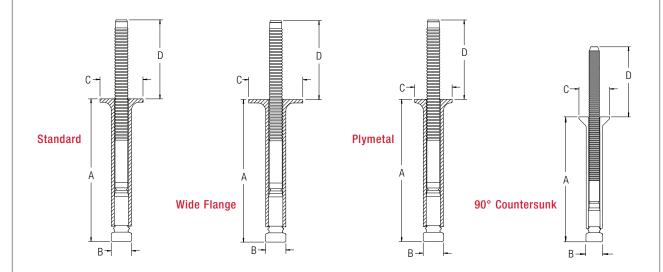
AFSR's skilled and knowledgeable technicians are ready and waiting with valuable consultation evaluation, installation assistance, and in-depth staff training. No other fastening company can match this level of premium, value-added support.

### Huck FloorTight®





# **Grip Data and Dimensions**



# Plywood Fastener - Standard Head

Diameter	Part No.	Grip Range	A max	B max	C min	D min	Compression
8 (1/4)	PWF-R8-20	.750-1.375	2.000	0.260	0.610	1.100	High
10 (5/16)	PWF-R10-20 <sup>1</sup>	.750-1.375	2.125	0.325	0.650	1.000	High
	PWF-R10-26 <sup>1</sup>	.750-1.625	2.500	0.325	0.650	1.000	High
	PWFMC-R10-20	.750-1.375	2.125	0.325	0.650	1.000	Medium
	PWFMC-R10-X24	1.150-1.625	2.500	0.325	0.650	1.000	Medium
	PWFMC-R10-26	.750-1.625	2.500	0.325	0.650	1.000	Medium
	PWFMC-R10-20	.750-1.375	2.125	0.325	0.650	1.000	Low <sup>2</sup>

# Plywood Fastener - Wide Flange

Diameter	Part No.	Grip Range	A max	B max	C min	D min	Clamp
10 (5/16)	PWFW-R10-20	.750-1.375	2.125	0.325	0.850	1.000	Standard
	PWFWLC-R10-20	.750-1.375	2.125	0.325	0.850	1.000	Low <sup>2</sup>

# Plymetal Fastener

Diameter	Part No.	Grip Range	A max	B max	C min	D min	Clamp
10 (5/16))	PMF-R10-20	.750-1.375	2.125	0.325	0.590	1.000	Standard
	PMF-R10-26	.750-1.625	2.500	0.325	0.590	1.000	Standard
	PMFMC-R10-20	.750-1.375	2.125	0.325	0.590	1.000	Medium

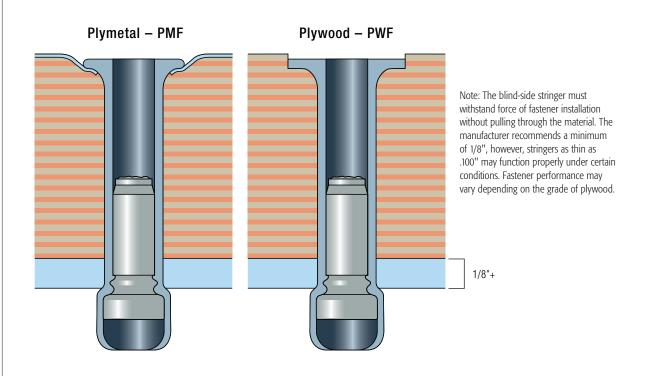
## 90° Countersunk Head

Diameter	Part No.	Grip Range	A max	B max	C min	D min	Clamp
8 (1/4)	PWF90-R8-20 <sup>3</sup>	.750-1.375	2.000	0.260	0.465	1.100	High

<sup>&</sup>lt;sup>3</sup> For use in more dense plywood or plymetal

FloorTight fasteners may be available with a stainless steel sleeve. Please see manufacturer for details. 

¹ For use in more dense plywood ² Low-compression fasteners will not self-countersink for a flush installation.



# Installed Fastener Values (Typical)

Diameter	Fastener	Tensile	Shear*	Pin Retention
8 (1/4)	PWF	2400	4000	200
	PWF90	2400	4000	200
10 (5/16)	PWF	3000	4300	500
	PWFW	3000	4300	500
	PWFMC	3000	4300	200
	PWFLC	2800	4300	200
	PWFWLC	2800	4300	200
	PMF	3000	4300	500
	PMFMC	3000	4300	200

<sup>\*</sup> With pin in shear plane

### **Hole Preparation Data**

Diameter	Minimum	Maximum	Recommended
8 (1/4)	.261	.272	.266 (H Drill)
10 (5/16)	.328	.339	.332 (Q Drill)

### Material, Finish and Lubrication

	Material	Finish	Lubrication
Sleeve	Steel	Zinc electroplate with gold chromate	Dy film
Pin	Steel	Black	Wax film

# **Huck FloorTight® Ordering Information**

Follow the form below to construct a part number for ordering Huck Floortight fasteners. Refer to the Grip Data chart for grip numbers. (FASTENER TYPE) (HEAD STYLE) (COMPRESSION LEVEL) - (MATERIAL) (DIAMETER) - (GRIP NUMBER) Example: *PWFWLC-R10-20* is a *Plywood fastener*, *Wide Flange*, *Low Compression*, *Steel*, *5/16*" *Diameter*.

Fastener	Туре	Head Style		Compre	ssion	Mate	rial	Diam	eter	Grip Number
Plywood	PWF	Wide Flange	W	Medium	MC	Steel	R	1/4	8	Please refer to the
Plywood	PMF	90° Countersunk	90	Low	LC			5/16	10	fasteners data chart

#### Installation Tools

		Air I	Hydraulic	
Tool Model		255 see note p.7	256	2580
Niera Arrandali	1/4"	99-3441	99-3441	99-3441
Nose Assembly	5/16"	99-3452	99-3452	99-3452

### **Huck Installation Tooling**

Huck installation tools consist of a nose assembly and a tool. The choice of tool and nose assembly is determined by the fastener diameter and application. Tools and nose assemblies are easily changed as installation requirements demand. Huck offers air driven and hydraulic installation tools. Air driven tools operate on 90 - 100 psi air pressure. The lighter weight hydraulic tools operate on hydraulic power supplied by a Huck POWERIG® hydraulic unit.

### POWERIG® Hydraulic Units

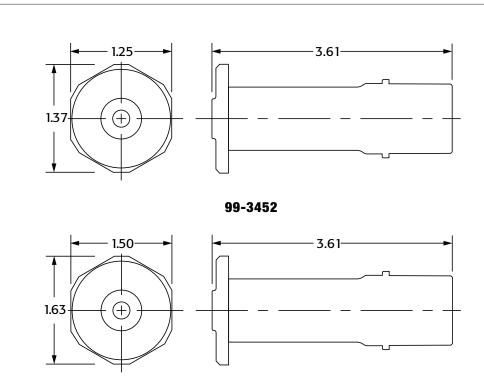
Huck hydraulic units provide pressurized hydraulic fluid for installation tools. The Model 940 is a mid-sized unit designed for production and repair applications. For more demanding production choose the Model 918, it can power up to three tools with no performance loss. Both of these units are electrically powered. Hose kits are available in lengths of 12' to 52'.





Model 918

# **Nose Assembly Data**



# **Tool Specifications**



See note below*
8.8 lbs.
7.1"
14.9"
4.6"

<sup>\* 625&</sup>quot; stroke may be insufficient for some applications



Model 256 Air Driven					
Weight	12.30 lbs.				
Length	8.37"				
Height	4.63"				
Width	2.25"				



Model 2580 Hydraulic	
Weight	6.6 lbs.
Length	8.4"
Height	6.5"
Width	2.2"

# Arconic Fastening Systems and Rings











Arconic Inc. (NYSE: ARNC) creates breakthrough products that shape industries, providing solutions to complex engineering challenges to transform the way we fly, drive, build, and power. Combining ingenuity and advanced manufacturing, we deliver products that meet the challenges and demands faced by our customers.

Arconic Fastening Systems and Rings, formerly Alcoa Fastening Systems & Rings, is a global leader in fastening technology. Offering the greatest breadth and depth of fastening system solutions in the industry, Arconic continues to reflect the same commitment to product quality and support that customers have come to expect. To serve its growing market, Arconic Fastening Systems and Rings maintains corporate offices worldwide. In addition, Arconic distributors are located in many key industrial centers throughout the world, providing a ready supply of fasteners, installation tools, tool parts, and application assistance.

#### **Americas**

Waco Operations 8001 Imperial Drive Waco, TX 76712, USA P.O. Box 8117 Waco, TX 76714-8117, USA Tel: 800 388 4825 Fax: 800 798 4825

Kingston Operations 1 Corporate Drive Kingston, NY 12401, USA Tel: 800 278 4825 Fax: 845 334 7333

Tracy Operations 1925 North MacArthur Drive Tracy, CA 95376, USA Tel: 800 826 2884 Fax: 800 573 2645

Carmel Operations 14300 Clay Terrace Blvd. Suite 250 Carmel, IN 46032, USA Tel: 800 826 2884 Fax: 800 573 2645

Tacubaya Operations Avenida Parque Lira 79-402 Tacubaya Mexico C P 11850 Tel: +52 55 5515 1776 Fax: +52 55 5277 7564

São Paulo Operations Av. Nações Unidas, 12.901 Torre Oeste, 3° andar São Paulo - SP - Brasil 04578-000 Tel: 0800 015 9888 Fax: +55 11 5509 0200

#### International Locations

Kolkata Operations Unit no. 28, Chowringhee Court 55/1, Chowringhee Road Kolkata – 700071

Tel: +91 33 4069 9170/80 Fax: +91 33 4069 9184

Tokyo Operations Arconic Japan Ltd. #1013 NBF Hibiya Bldg. Uchisaiwai-cho, Chiyoda-ku Tokyo 100-1011 Japan Tel: +81 3 3539 6577

Melbourne Operations 1508 Centre Road Clayton, Victoria, 3168

Fax: +81 3 3539 6585

Australia Tel: +61 3 8545 3333 Fax: +61 3 8545 3390

Suzhou Fasteners Operations 58 Yinsheng Road, Shengpu Suzhou Industrial Park Suzhou Jiangsu 215126

Tel: 0512 62863800-8888 Fax: 0512 62863810

Telford Operations Unit C, Stafford Park 7 Telford, Shropshire TF3, 3BQ United Kingdom Tel: +44 1952 2900 11 Fax: +44 1952 2904 59

St. Cosme Operations 9 rue de Cressonnieres 72110 Saint Cosme en Varais France

Tel: +33 0 2.43.31.41.00 Fax: +33 0 2.43.31.41.41

Kelkheim Operations Industriestr. 6 65779 Kelkheim Germany

Tel: +49 [0] 6195 8050 Fax: +49 [0] 6195 2001



#### AFSRHuck.net YouTube.com/AFSIndustrial

The information contained in this publication is only for general guidance, and is not intended to create any warranty, express, implied, or statutory; all warranties are contained only in AFSR's written quotations, acknowledgments, and/or purchase orders. It is recommended that the user secure specific, up-to-date data and information regarding each application and/or use of such products.

